




File Folder Games for Kindergarten









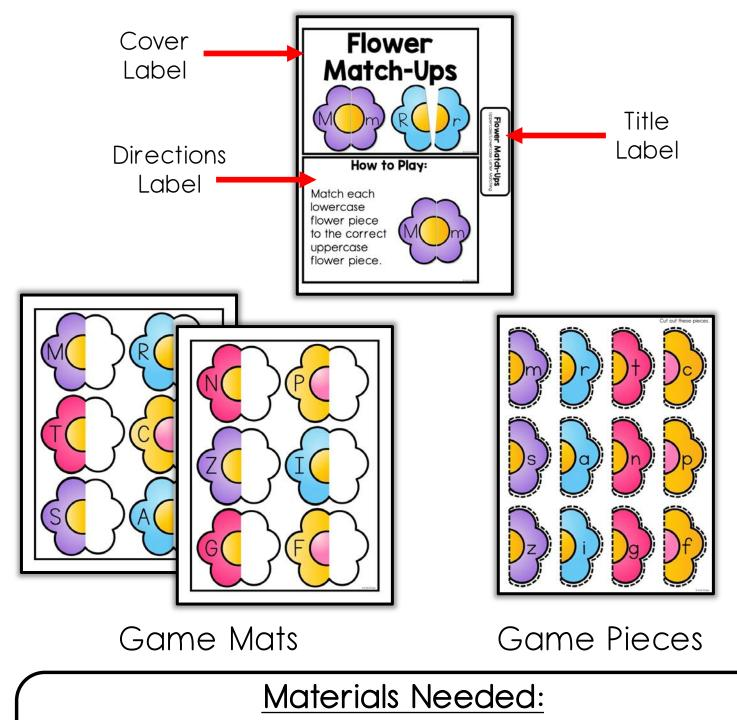
WHAT'S INCLUDED:

This pack includes the following 24 file folder games:

-	-
ACTIVITY	PAGE
Flower Match-Ups	<u>7</u>
Great Catch!	<u>11</u>
Gathering Eggs	<u>16</u>
Apple Picking	<u>21</u>
Planting Seeds	<u>26</u>
Gooey Gumballs	<u>31</u>
Meatball Matching	<u>36</u>
Make a Sandwich!	<u>41</u>
Blow a Bubble!	<u>46</u>
In the Bank	<u>50</u>
Puppy Treats	<u>55</u>
Catch a Bug!	<u>59</u>
Syllable Scoops	<u>64</u>
It's Raining Rhymes!	<u>69</u>
Ending Sound Badges	<u>73</u>
Fix the Hearts	<u>79</u>
Make a Rainbow!	<u>83</u>
Balloon Blends	<u>87</u>
Fishing for Digraphs	<u>91</u>
Starry Skies	<u>96</u>
Crazy for Cupcakes	<u>100</u>
Lemonade Stand	<u>104</u>
Jellybean Jars	<u>109</u>
Melon Time	<u>114</u>
	Flower Match-UpsGreat Catch!Gathering EggsApple PickingPlanting SeedsGooey GumballsMeatball MatchingMake a Sandwich!Blow a Bubble!In the BankPuppy TreatsCatch a Bug!Syllable ScoopsIt's Raining Rhymes!Ending Sound BadgesFix the HeartsMake a Rainbow!Balloon BlendsFishing for DigraphsStarry SkiesCrazy for CupcakesLemonade StandJellybean Jars

WHAT'S INCLUDED:

Each game includes a labels page, two game mat pages, and game pieces.



File folders Sticker paper or printer paper Cardstock Laminator Scissors and paper cutter Glue (if using printer paper) Sandwich baggies or envelopes

HOW TO ASSEMBLE:

1. Print the first three pages of each activity on sticker paper or printer paper.

2. Print the accompanying game pieces on cardstock.


3. Cut out the labels and game mats on the lines. Do NOT cut out the images on the game mats; just cut around the bold rectangle (as shown in the bottom photo).

4. Stick or glue the cover label and title label onto the front of the file folder (as shown in the top photo).

5. Stick or glue the directions label onto the back of the file folder.

6. Stick or glue the game mats into the inside of the file folder (as shown).

7. Cut out and laminate the game pieces and place them in a baggie or envelope.



Tips:

 I use sticker paper for the labels and game mats.
Laminate the file folders and pieces so they'll last longer!


3. For some of the games, try using sticky loop-andhook dots (like Velcro[™]) on the pieces and mats.

GAME 1: Flower Match-Ups

Skill: Uppercase/ Lowercase Letter Matching

GAME 2: Great Catch!

Skill: Uppercase/ Lowercase Letter Matching







GAME 3: Gathering Eggs

Skill: First Sounds C, P, A, M




Skill: First Sounds R, T, I, N






GAME 5: Planting Seeds

Skill: First Sounds G, B, F, K, S, O




GAME 6: Gooey Gumballs

Skill: First Sounds H, Z, U, L, D, E




GAME 7: Meatball Matching

Skill: First Sounds W, J, Q, V, Y, Ending Sound X



Sandwich


Skill: Short A CVC Words






GAME 9: Blow a Bubble!

Skill: Short E CVC Words




GAME 10: In the Bank

Skill: Short I CVC Words




GAME 11: Puppy Treats

Skill: Short O CVC Words



GAME 12: Catch a Bug!

Skill: Short U CVC Words




GAME 13: Syllable Scoops

Skill: Syllables




GAME 14: It's Raining Rhymes!

Skill: Rhyming



GAME 15: Ending Sound Badges



Skill: Final Sound Isolation

GAME 16: Fix the Hearts

Skill: Reading CVC Words





GAME 17: Make a Rainbow

Skill: Reading Simple Sentences

GAME 18: Balloon Blends


Skill: Beginning Blends





GAME 19: Fishing for Digraphs

Skill: Digraphs Ch, Sh, Th, and Wh




GAME 20: Starry Skies

Skill: Short A and Long A Sorting




GAME 21: Crazy for Cupcakes

Skill: Short E and Long E Sorting




GAME 22: Lemonade Stand

Skill: Short I and Long I Sorting




GAME 23: Jellybean Jars

Skill: Short O and Long O Sorting



GAME 24: Melon Time

Skill: Short U and Long U Sorting



LOVE IT? Click on the photo to view this product on TpT and add it to your cart!

